## LEDSpot Revo - Furniture and Residential Lighting

# **LED SPOT**

**REVO** 





## REVO – RECESSED MOUNTED LED SPOT

A rectangular LED spotlight has never been so elegant and so powerful. It's time to give a linear shape to your light.

Revo is available with plastic or metal frame. The LEDSpot is available as constant-current oder constant-voltage module.

The Tuneable White version has a dynamic colour temperature.

#### **Typical applications**

- Furniture lighting
- Residential lighting
- Retail lighting







#### Revo

- **CONSTANT-CURRENT OR VOLTAGE-DRIVEN**
- MODULAR DESIGN
- TUNEABLE WHITE VERSION
- 5 YEARS GUARANTEE
- MADE IN ITALY





### Revo - 700 mA

#### Complete LEDSpot equipped with optics and frame

#### **Technical notes**

Rectangular frame LCH-040: plastics Rectangular frame LCH-041: metal, silver

For cut-out:  $67.5 \times 25 \times 5$  mm

LEDSpot with 3 LEDs Beam angle: 60° CRI Ra: 80

Use of external LED constant-current drivers

Snap-in clips for easy installation Degree of protection: IP20 (LCH-040: IP44 front part)

Allowed ambient temperature: 0 to 40 °C

Allowed storage temperature: -30 to 60 °C Lumen maintenance L70/B50:

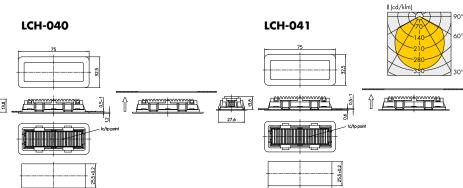
50,000 hrs. ( $t_c/t_p = 70$  °C)

Max. operating temperature at  $t_c/t_p$  point: 90 °C

Weight: 20 g

Packaging unit: 162 pcs.





Туре	Description	Ref. No.	Colour		7					7.1		Light intensity at max. current	
				temperature	350 mA 500 mA		700 mA				Candela		
				K	lm	lm/W	lm	lm/W	lm	lm/W	Ra	0	
						W	$P_{el} = 1.6$	W	$P_{el} = 2.3$	W			
Revo 700	mA				$U_{typ.} = 3.08 \text{ V}$ $U_{typ.} = 3.17 \text{ V}$ $U_{typ.} = 3.25 \text{ V}$		.25 V						
LCH-040	Revo P - S5	567233	neutral white	37004200	125	114	180	113	255	111	80	60	95
LCH-041	Revo - S5	on request	warm white	28703220	115	106	170	106	240	104	80	60	95
LCH-041	Revo - S5	563290	neutral white	37004200	125	114	180	113	255	111	80	60	95

Emission data at  $t_j$  = 85 °C | \* Production tolerance of luminous flux, voltage and power consumption:  $\pm 7\%$  | Further colour temperatures on request LCH-041: silver brushed frame on request

#### **LED** drivers

You will find more information about our LED drivers on our website: www.vossloh-schwabe.com

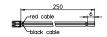
Capacity range	Output current DC	Output voltage DC	Ref. No.	Version	Current setting	Dimming	Max. service	Dimensions:
W	mA	V					life time (hrs.)	mm (LxWxH)
700 mA								
5.6	700	2.8-8	186348	Easyline	_	_	50,000	81.6x42.5x23
17.5	700	2-25	186681	ComfortLine	_	_	100,000	128×37×28
350 mA								
8.75	350	2-25	186519	ComfortLine	_	_	100,000	65x30.7x21.5
11	350	2-32	186679	ComfortLine	_	_	100,000	128x37x28

Please ensure you choose the correct LED driver for the module in question and that the respective output parameters (current, voltage, wattage) are correct.

#### Cable set

Leads: Cu tinned, stranded conductors AWG22, PVC-insulation, lengths: 250 mm

Ref. No.: 561868





The values contained in this data sheet can change due to technical innovations. Any such changes will be made without separate notification.



### Revo S 12 V DC

# Complete LEDSpot equipped with optics, heat sink, leads and frame

Homogeneous light field, no individual light points visible.

#### **Technical notes**

Rectangular frame: metal, silver For cut-out: 67.5x25x5 mm LEDSpot with 9 LEDs Beam angle: 70° CRI Ra: 80

Leads: Cu tinned, stranded conductors AWG22,

PVC-insulation, length: 200 mm

Use of external LED constant-voltage converter

Snap-in clips for easy installation Degree of protection: IP20

Allowed ambient temperature: 0 to 40  $^{\circ}$ C Allowed storage temperature: -30 to 60  $^{\circ}$ C

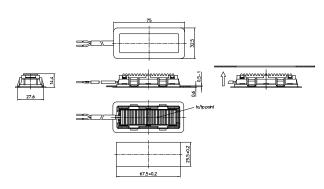
Lumen maintenance L70/B50: 50,000 hrs. ( $t_c/t_p = 70$  °C)

Max. operating temperature at  $t_{c}/t_{p}$  point: 90 °C

Weight: 30 g

Packaging unit: 162 pcs.







Туре	Description	Ref. No.	Colour	Correlated	Max. power	Тур.	Тур.	Beam	Light intensity
				colour temperature	consumption	luminous flux*	CRI	angle	
				K	W	lm	Ra	0	Candela
LCH-048	Revo S - 3528	569279	neutral white	37004200	2.5	220	80	70	80

<sup>\*</sup> Production tolerance of luminous flux, voltage and power consumption:  $\pm 10\%$  | Further colour temperatures on request

#### LED converter

You will find more information about our LED converter on our website: www.vossloh-schwabe.com

Capacity range	Mains voltage	Output current	Ref. No.	Version	Max. service			Dimensions
	50-60 Hz				life time	life time		LxWxH
W	V ±10 %	A			hrs.	at °C		mm
6	220-240	0-0.5	186412	EasyLine	50,000	55	Preassembled leads	81.6x42.5x23
12	220-240	0-1	186204	ComfortLine	100,000	65	Screw terminals	103.5x36x22
20	220–240	0-1.68	186620	EasyLine	50,000	65	Screw terminals	123x45x19
60	220-240	0–5	186621	EasyLine	50,000	70 / 80	Screw terminals	180x52x30
75	220–240	0-6.25	186622	EasyLine	50,000	75	Screw terminals	180x52x30
100	220–240	0–8.4	186623	EasyLine	50,000	70 / 80	Screw terminals	300x40x30

Please ensure you choose the correct LED driver for the module in question and that the respective output parameters (current, voltage, wattage) are correct.

### Revo TW - 12 V DC

# Complete LEDSpot equipped with optics, leads and frame

With dynamic colour temperature

#### **Technical notes**

CA system control

Rectangular frame LCH-046: metal, silver

For cut-out: 67.5x25x5 mm LEDSpot with 6 LEDs Beam angle: 60° CRI Ra: 80

Leads: Cu tinned, stranded conductors AWG22,

PVC-insulation, length: 200 mm

Use of external LED constant-voltage converter

Snap-in clips for easy installation Degree of protection: IP20

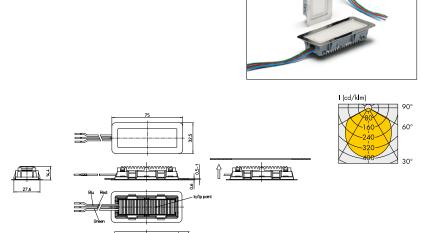
Allowed ambient temperature: 0 to 40  $^{\circ}$ C Allowed storage temperature: -30 to 60  $^{\circ}$ C

Lumen maintenance L70/B50: 50,000 hrs. ( $t_c/t_p = 70$  °C)

Max. operating temperature at  $t_{c}/t_{p}$  point: 90 °C

Weight: 20 g

Packaging unit: 162 pcs.



Туре	Description	Ref. No.	Colour			Typ. luminous flux* lm	Typ. CRI Ra		Light intensity Candela
LCH-46	Revo TW	569284	warm white	2700	2	120	80	60	55
			neutral white	4000		135			65

 $<sup>^{\</sup>star}$  Production tolerance of luminous flux, voltage and power consumption:  $\pm 10\%$  | Further colour temperatures on request

#### LED converter

You will find more information about our LED converter on our website: www.vossloh-schwabe.com

Capacity range	Mains voltage	Output current	Ref. No.	Version	Max. service	Service	Connection	Dimensions
	50-60 Hz				life time	life time		LxWxH
W	V ±10 %	A			hrs.	at °C		mm
6	220–240	0-0.5	186412	Easyline	50,000	55	Preassembled leads	81.6x42.5x23
12	220–240	0-1	186204	ComfortLine	100,000	65	Screw terminals	103.5x36x22
20	220–240	0-1.68	186620	Easyline	50,000	65	Screw terminals	123x45x19
60	220-240	0–5	186621	EasyLine	50,000	70 / 80	Screw terminals	180x52x30
75	220-240	0-6.25	186622	Easyline	50,000	75	Screw terminals	180x52x30
100	220-240	0-8.4	186623	Easyline	50,000	70 / 80	Screw terminals	300x40x30

Please ensure you choose the correct LED driver for the module in question and that the respective output parameters (current, voltage, wattage) are correct.

### Revo - 24 V DC and 12 V DC

## Complete LEDSpot equipped with optics, leads and frame

#### **Technical notes**

Rectangular frame LCH-037/LCH-034: plastics Rectangular frame LCH-038/LCH-035: metal, silver

For cut-out: 67.5x25x5 mm LEDSpot with 3 LEDs Beam angle: 60° CRI Ra: 80

Use of external LED constant-voltage converter

Snap-in clips for easy installation Degree of protection: IP20

(ICH-037/ICH-034: IP44 front part) Allowed ambient temperature: 0 to 40 °C Allowed storage temperature: -30 to 60 °C

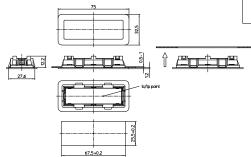
Lumen maintenance L70/B50:  $50,000 \text{ hrs. } (t_c/t_p = 70 \text{ °C})$ 

Max. operating temperature at  $t_{c}/t_{p}$  point: 90 °C

Weight: 20 g

Packaging unit: 162 pcs.

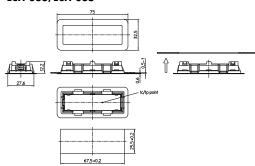
#### LCH-037/LCH-034







#### LCH-038/LCH-035



Туре	Description	Ref. No.	Colour	Correlated colour temperature K	Max. power consumption	Typ. luminous flux*	Typ. CRI Ra	Beam angle	Light intensity  Candela
Revo 24	V	^	*			•			
LCH-037	Revo P -757	566617	warm white	28703220	1.3	130	80	60	50
LCH-038	Revo - 757	566619	warm white	28703220	1.3	130	80	60	50
LCH-038	Revo - 757	on request	neutral white	37104260	1.3	140	80	60	55
Revo 12	V								
LCH-034	Revo P -757	on request	warm white	28703220	1.3	115	80	60	45
LCH-034	Revo P -757	567345	neutral white	37104260	1.3	125	80	60	50
LCH-035	Revo - 757	564831	neutral white	37104260	1.3	125	80	60	50

 $<sup>^{\</sup>star}$  Production tolerance of luminous flux, voltage and power consumption:  $\pm 10\%$  | Further colour temperatures on request

#### Cable set

Leads: Cu tinned, stranded conductors AWG22, PVC-insulation, lengths: 250 mm

Ref. No.: 561868



The values contained in this data sheet can change due to technical innovations. Any such changes will be made without separate notification.



### Revo - 24 V DC and 12 V DC

#### **LED** converter

You will find more information about our LED converter on our website: www.vossloh-schwabe.com

Capacity range	Mains voltage	Output current	Ref. No.	Version	Max. service	Service	Connection	Dimensions
	50-60 Hz				life time	life time		LxWxH
W	V ±10 %	A			hrs.	at °C		mm
24 V								
20	220-240	0-0.85	186129	ComfortLine	100,000	65	Screw terminals	182x42x18
30	220-240	0-1.25	186624	EasyLine	50,000	70	Screw terminals	153×41.4×32
60	220-240	0-2.5	186625	Easyline	50,000	75	Screw terminals	180x52x30
75	220-240	0-3.125	186626	Easyline	50,000	80	Screw terminals	180x52x30
120	220-240	0–5	186627	Easyline	50,000	80	Screw terminals	300x40x30
12 V								
6	220-240	0-0.5	186412	Easyline	50,000	55	Preassembled leads	81.6x42.5x23
12	220-240	0-1	186204	ComfortLine	100,000	65	Screw terminals	103.5x36x22
20	220-240	0-1.68	186620	EasyLine	50,000	65	Screw terminals	123x45x19
60	220-240	0–5	186621	EasyLine	50,000	70 / 80	Screw terminals	180x52x30
75	220-240	0-6.25	186622	EasyLine	50,000	75	Screw terminals	180x52x30
100	220-240	0-8.4	186623	EasyLine	50,000	70 / 80	Screw terminals	300x40x30

Please ensure you choose the correct LED driver for the module in question and that the respective output parameters (current, voltage, wattage) are correct.

### **Revo - Installation Instruction**

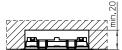
#### **General safety information**

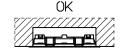
- VS product may only be installed and commissioned by authorised and fully qualified staff.
- These instructions must be carefully read before installing and commissioning the system, as this is the only way to ensure safe and correct handling.
- An external converter in 12 V DC or 24 V DC or an external constant-current driver of max. 700 mA is required.
- Before any work is carried out on the equipment, it must be disconnected from the mains.
- All valid safety and accident-prevention regulations must be observed.
- The products should never be inexpertly opened. Repairs may only be undertaken by the manufacturer.
- Dimming: The dimming characteristics of the installed converter have to be observed.
- The photo biological safety of the LED modules is classified into risk groups in accordance with EN 62471: 2008 and IEC TR 62778: risk group 1.

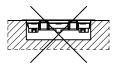
See drawing and cut out for each product on previous pages.

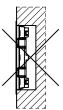
#### **Built-in**

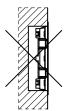
#### **Korrekte Position**











#### Revo with heat sink

#### **Built-in**

#### **Correct position**







The values contained in this data sheet can change due to technical innovations. Any such changes will be made without separate notification.

## All VS LED Spots at a glance

#### **Tiny**

LEDSpot with optics, leads and metal frame For cut-out: Ø 26 mm Beam angle: 36° Lumen output: max.  $140\ lm$ Versions: CC, CV, Kit



#### **IPLine**

LEDSpot IP54 with optics, heat sink, leads and metal frame For cut-out: Ø 56 mm Beam angle: 40° Lumen output: max. 330 lm Versions: CC



#### **FlatLine**

LEDSpot with optics, leads and metal frame For cut-out: Ø 56 mm Beam angle: 60°, 70° Lumen output: max. 270 lm Versions: CC, CV, TW, Kit



#### **SoftLine**

LEDSpot with heat sink, leads and metal frame For cut-out: Ø 56 mm Beam anale: 90° Lumen output: max. 225 lm Versions: CV



#### **SmartLine COB**

LEDSpot with optics, heat sink, leads and metal frame For cut-out: Ø 56 mm Beam angle: 40° Lumen output: max. 330 lm

Versions: CC



#### Revo

LEDSpot with optics and frame For cut-out: 67.5x25x5 mm Beam angle: 60°, 70° Lumen output: max. 255 lm Versions: CC, CV, TW



#### **SmartLine SMD**

LEDSpot with optics, heat sink, leads and metal frame For cut-out: Ø 56 mm Beam angle: 36°, 40° Lumen output: max. 250 lm

Versions: CC, CV

